
| Nuseed EmuTF | TIME OF SOWING RECOMMENDATIONS

Early sowing of canola has led to higher yields when using varieties with appropriate phenology, but with the introduction of Nuseed EmuTF growers can sow canola at more traditional sowing dates and match or even better the grain yield of early sown canola. In fact early sowing of Nuseed EmuTF exposes the crop to a greater risk of frost, disease and lower yield compared with sowing at more traditional sowing dates.

To aid management decisions, it is important to understand that canola varieties are influenced by a mix of environmental factors which determine when a variety will reach certain physiological growth stages. These environmental factors include climatic factors such as mean daily temperature, cold accumulation (vernalisation), daylength and moisture.

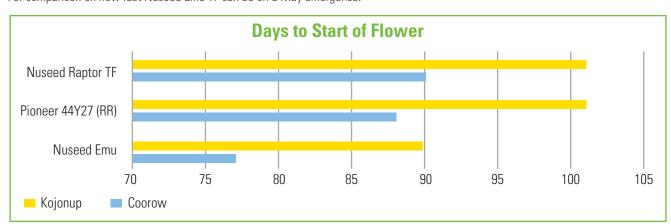
Understanding how a variety is going to respond to the environment allows us to target the optimum flowering window which will minimise the effect frost/heat/moisture stress will have on potential yield and performance. Sowing windows and emergence dates can be managed at a farm level to then target the ideal flowering window for Nuseed Emu TF.

Nuseed Emu TF is a 'spring' canola variety that responds to temperature in a linear way, the warmer it is the faster it develops. When sown in late March of early April, development will be rapid and the crop will flower too early, exposing it to frost and disease risk that lead to potential lower yield. Many other Early/Mid varieties have a small vernalisation response which acts as a handbrake to slow them down when sown early.



Nuseed Emu (left) sown 10th May next to 44Y27 (right) sown 20th April. Note that Emu has caught up and has a higher flowering percentage even with later sowing. Site North Kellerberrin. Photo 22 July 2021.

For comparison on how fast Nuseed Emu TF can be on a May emergence:



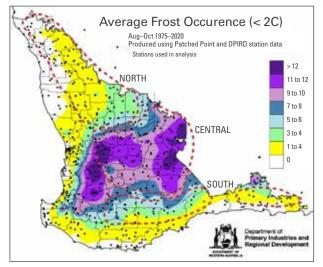
Due to the speed of flowering when sown early, Nuseed Emu TF is highly susceptible to frost damage as the flowering window could be during the coldest period of the year, July to August. In targeting a flowering window of mid-August by changing our emergence dates (sowing window), the impact of a cumulation of frost events can be minimised while still giving the variety enough time to flower and pod up before moisture and heat stress begins.

Frost Damage in Canola

Frost damage can influence the canola plant's overall grain yield, oil content and oil quality during key periods of the plant's physiological life. Damage can occur to canola plants during the flowering window and the pod/seed development window. The largest degree of damage to canola is during early pod development while pods have a high concentration of moisture, at this point damage is pod abortion. Frost damage later while pods have formed seeds is more likely to see damage to individual seeds and missing seeds in each pod, not full pod abortion.

DPIRD online point out the average frost incidences across the WA ag zone, of which points out that the Central ag region has a higher chance of frost from August through to October and some zones historically are having more than 12 frosts events over this period.

*Please note the high-risk zones through the central growing region of WA. Data from DPIRD.



https://www.gga.org.au/activity/frost-now-and-in-the-future/

Nuseed has set some key flowering windows that should be targeted for the optimum performance in Nuseed Emu TF.

These flowering windows will look to minimise the effect a multitude of frosts can have on Nuseed Emu TF while also giving the variety enough time to flower and pod up before heat and moisture stress becomes damaging. These flowering windows can be managed by moving the seeding operations and ultimately the emergence date of Nuseed Emu TF.

The following recommendations are based on local knowledge.

Recommended sowing dates in Western Australia for Fast and Mid flowering canola lines.

These recommendations are based on targeting ideal flowering windows.

Region	Month & Week	April				May				June	
	Phenology	1	2	3	4	1	2	3	4	1	2
Northern WA	Mid (Raptor)										
	Fast (Emu)										
Central WA	Mid										
	Fast										
Southern WA	Mid										
	Fast										

Early sowing: increases the likelihood of frost, disease potential and decrease yield

Target sowing time

Late sowing: potential to lead to moisture and heat stress

MARKET DEVELOPMENT TEAM



Chris Roberts National Market Development Manager M 0437 178 296



Michael Hickey Regional Market Development Manager West M 0438 913 106



Eleanor Lee Specialty Oils Operations Manager M 0439 354 440

SALES TEAM



Andrew Suverijn National Sales Manager M 0409 484 702

General Enquiries and Customer Service: 1800 NUSEED (1800 687 333) Email: seedorders@nuseed.com

Fax: 1800 302 884



@NuseedAustralia

Follow our Twitter and Facebook page to keep up to date with Nuseed

WEST



Hugh Trenorden Regional Sales Manager – West M 0437 206 313



Andrew Royce Area Sales Manager Southern WA M 0427 466 916



Callum Pestell Area Sales Manager Northern WA M 0427 168 356



Pippa Reilly Customer Sales Representative M 0436 856 840

EAST



Sally Broadhead Regional Sales Manager – East M 0436 849 292



Brett Mawbey Area Sales Manager Central & Southern NSW M 0428 638 918



James Cook
Area Sales Manager
SA & Southern Vic
M 0430 353 006

Nuseed Pty Ltd. 5 Ballinger Street PO Box 377 Horsham Vic 3402

